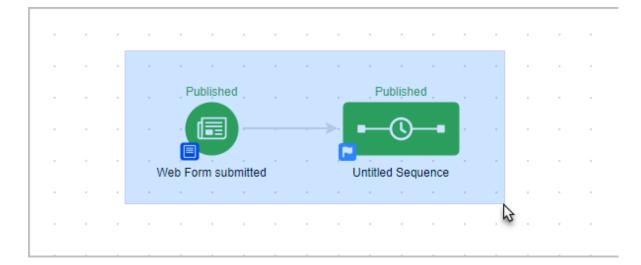
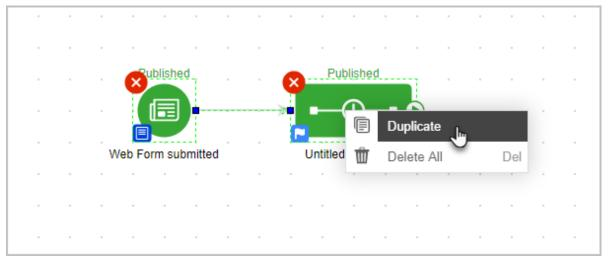
## Copy campaign contents

## To copy and paste elements from within a campaign...

1. Left click your mouse and select the objects you want to copy

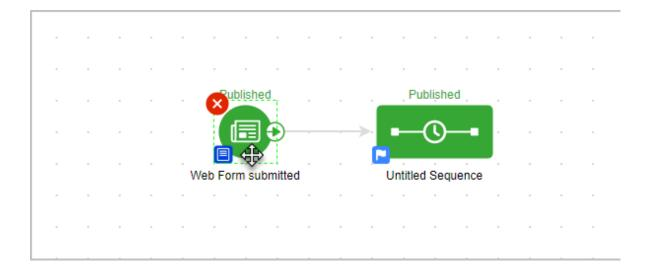


2. Once items are selected, right-click on one of the selected elements, and choose the option to 'Duplicate'



## To copy an element from a separate campaign...

1. Double-click a goal or sequence that you would like to duplicate from a separate campaign



2. Once inside the element, select the drop down button located at the top left of the screen, and choose **Copy from Campaign**.

	Test ~ Actions ~ Ready
	Rename
	Revert Changes
& Style	Copy from Campaign
	Copy from Legacy

3. A light-box is presented allowing you to select from a list of existing campaigns.

Pick Campaign Web Form	
7 Mistakes Pool Owners Make 1   Please select an option	
	7 Mistakes New Pool Owners Make That

4. Once a campaign is selected, a second drop down is presented allowing you to choose a sequence or specific goal within the campaign.



5. After a specific goal or sequence is selected, it is copied over, overwriting what previously existed.