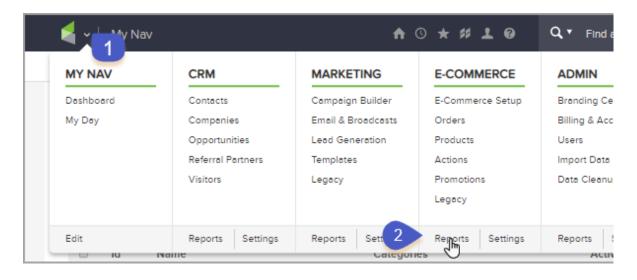
How Can I Be Notified For Failed PayPal Orders %

Billing automation triggers do not currently run on failed PayPal payments. Clients can cancel payments via their PayPal account, remove their billing information, or have payments decline with no feedback into Infusionsoft for automation. To remedy this, here is how to create a report that shows failed orders for review.

Note! There isn't specific criteria for PayPal since the credit card information is stored directly within your PayPal account. This process is to locate **all** failed orders.

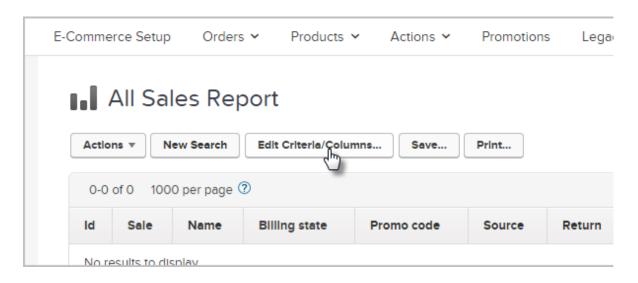
1. Navigate to E-Commerce > Reports



2. Click On All Sales Report

	Subscription Revenue Summary	Subscription Plan Retentio	
	Monthly Sales Totals	Monthly Sales Totals.	
	Daily Sales Totals	This report shows the tota	
	All Sales Report	This report searches all sal	
	All Sales (Itemized) Report	This is an itemized report f	
	Monthly Receivables	This report shows all mone	
	Daily Receivables	This report shows all mone	

3. Click on Edit Criteria/Columns or New Search

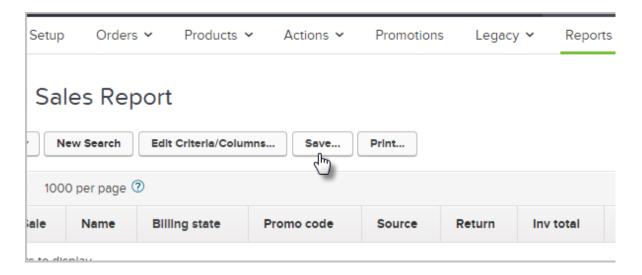


4. Set Balance Due to greater or equal to 1 and Click OK

Invoice Id	
Inv Total	equals •
Date	05-01-2016
Bal Due	greater or equal ▼ 1
ОК	Cancel Reset Filters

5. Click OK

6. Click Save. Type a new name for this report and click Save



Pro-Tip! You can also add this report to your home page dashboard and have the report emailed to you automatically.

Follow the steps in this Article to have this new report emailed to you and other users.

